Contents

1	Introc	Introduction				
	1.1	Introduction to Type Systems				
		1.1.1 Statically Typed Languages				
		1.1.2 Dynamically Typed Languages				
	1.2	The Simply Typed Lambda Calculus 6				
		1.2.1 Syntax				
		1.2.2 Type Checking				
		1.2.3 Example Type Derivation				
	1.3	System F				
	1.4	Improvements				
2	Dvnar	nically Typed Languages				
	2.1	Python				
		2.1.1 Code Example				
		2.1.2 Polymorphism				
	2.2	Runtime Errors				
3	Static	ally Typed Languages				
5	3.1	Java				
	3.2	Java Generics				
	3.3	De ciencies				
4		Dependent Lambda Calculus				
	4.1					
		4.1.1 Syntax				
		4.1.2 Evaluation				
		4.1.3 Type Checking				
	10	4.1.4 Example Type Derivation in				
	4.2	Dependent Lists204.2.1Type Rules for Lists21				
	1 2	4.2.1 Type Rules for Lists				
	4.3					
5	Imple	mentation				
	5.1	Implementation Decisions				
		5.1.1 Abstract Syntax				
		5.1.2 Bound and Free Variables				
		5.1.3 Term Equality				
	5.2	Demo				
		5.2.1 Identity example				
		5.2.2 n_{-} copi es Example				

	5.2.3	Dependent Lists in Action	26
6	Conclusion		27
7	Future Worl	K	

1 Introduction

Errors are the unavoidable hurdles of the computer programming experience. From forgetting a semi-colon on a rst 'Hello World' program, to runtime segmentation faults caused by improper user input, computer scientists will always face the task of debugging their programs, and will never escape the suspicion that a user can make the whole program crash with one illegal command. Computer scientists are faced with the task of writing programs that perform expected computations, but what means do we have to ensure that programs actually execute accordingly to these expectations? Many people disagree on the best methods for ensuring proper program execution, whether they support unit testing, static analysis, or another technique, and programming languages themselves are designed with di erent strategies for handling these issues.

Type systems provide a formal framework for automating a portion of program analysis, de ning typing rules for a type checking algorithm that processes a program to detect type errors. These systems associate a formal semantics with the abstract syntax of a programming language, specifying how di erent language constructs are allowed to interact with each other. Because this approach analyzes an intermediate representation of the program, usually in the form of an abstract syntax tree generated by parsing the program text, type checking can be performed before program execution, and even before compilation. Some languages apply this type checking algorithm and only compile programs that satisfy the type system without producing a type error, catching many errors before execution that would otherwise cause the program to terminate unexpectedly.

This thesis explores type systems in depth, with the goal of highlighting the insu ciencies of many widely used languages, and compares the costs and bene ts gained from more complex type systems. Various type theories are presented and discussed, with the goal of providing enough theoretical background to make the formal theory of dependent lambda calculus accessible.

1.1 Introduction to Type Systems

1.1.1 Statically Typed Languages

Programming languages are generally classi ed into one of two categories, statically or dynamically typed. Languages that are statically typed, such as Java, C/C + +, and ML-like languages, apply a type checking operation during the compilation process, and only compile a program if type checking does not detect any type errors in the code. Errors such as multiplying an integer by a string, or adding an integer to an array de ned to be an array of some user de ned object, are caught by the type checker before compilation, whereas other languages may not detect these errors until program execution. This adds a level of safety to the programming language, as the user gains con dence that a program that passes the type checker will execute as it is expected.

However, static type checking comes with some drawbacks as well. As this process must be performed before compiling, compilation becomes more expensive. This does allow for some runtime optimizations that yield more e cient code, but it is also costly to compile and more di cult to write well-typed programs than in dynamic languages that allow much more exibility. The added restrictions in a statically typed language occasionally rejects some programs that would execute properly occasionally fail to type check. In the case of *if*-statements in a statically typed language such as Java, the type system necessitates that the *then* and *else* clauses have the same type, but a program such as

```
if (True)
    return 1;
else
    return "This case will never happen";
```

fails to type check even though the *else* clause is never reached in execution. Many programmers begrudge these systems for this reason, but proponents of static typing think the limitations are worth the reward.

1.1.2 Dynamically Typed Languages

Often referred to as 'untyped' languages, some languages such as Python do not type check until a program is actually executed. These dynamic systems therefore do not catch type errors until runtime, as there is no static analysis of the program. Because runtime errors are typically fatal, something as easily caught as applying the '+' operator to anything other than a number can go unnoticed until suddenly causing the whole program to fail. But dynamically typed languages allow programmers much more exibility and power in writing code, as when used properly, complex features such as polymorphism are trivially handled by the runtime system of the language.

1.2 The Simply Typed Lambda Calculus

Beyond determining when a language should handle type checking, when writing a programming language, we must also decide what forms of typing we want to allow. In a static environment, types are checked at compile time, but do programs require explicit type annotations? Should functions be passable values? There exist di erent theories on which to base these language designs, and this decision carries signi cant in uence over what a programming lanuage allows, or considers an error.

1.2.1 Syntax

The simply typed lambda calculus, <u>1</u>, is the theoretical basis for typed, functional programming languages [3]. This is typically the rst formal system one learns about when studying type theory, and most typed languages handle type checking similarly to <u>1</u>, so it makes sense for us to rst look at this calculus before considering more complex systems. <u>1</u> is the smallest statically typed, functional programming language we can imagine. Terms in the language can only be one of four forms: variables, constants, abstractions (anonymous functions), or applications. Types are even more simple, and can only be either a base type or a function between types.

e :=	Х	Variable			
j	С	Constant			
j	X: :e	Lambda Abstraction			
j	e e	Application			
:=		Base Type			
j	!	Function Type			
Figure 1 . Abstract Suptox of					

Figure 1: Abstract Syntax of 1

As an example, we can derive the expression

(x: int:x) 7

by following the steps

```
e7! ee7! ( x: :e) e7! ( x:int:e) e7! ( x:int:x) e7! ( x:int:x) 7
```

where x is a variable, *int* is a base type, and 7 is a constant in this calculus.

Assuming we are within a context where *int* is a base type, and integers are constants in the language with type *int*, we can derive the type of this expression as follows:

(Var)
(Lam)
(App)
$$\frac{[x := int](x) = int}{[x := int] \cdot x : int} \quad (7) = int}{(x : int:x) : int! int} \quad (7) = int}$$
(Const)

In order to derive the type of the resulting expression, we rst check that the applicant has a valid function type, via the (App) rule. We extend the context to contain the domain information, that is that x has type *int*, and check the type of the body of the lambda expression by looking up the variable x in this new context. We con rm that the type of the applicant is *int*! *int*, and then we proceed to look up the type of the operand, 7, according to the (Const) rule. As 7 has the desired type *int*, the resulting type of the application is type *int*.

1.3 System F

As was mentioned in the previous section, <u>1</u> restricts type expressions to only represent a speci c type, meaning polymorphic code is unachievable in a language based on that formal system. In order to write reusable code that works properly over all types, we need to extend the de nition of the lambda calculus to allow abstraction over types.

System F provides such a solution, allowing lambda abstractions to range over types, as well as over values [3]. For simplicity's sake, we will only discuss relevant additional features to this system instead of going into the same level of detail as with $_{\pm}$.

While all valid <u>i</u> expressions and types are valid in System F, we also extend the abstract syntax to allow types as terms, and terms of the form

:е

and extend the syntax of types to allow types of the form

8 :

This extension is the basis of the form of parametric polymorphism in Java Generics and the type systems of ML-like languages such as Standard ML (SML) and Ocaml. To highlight the strenght and exibility of this formal system, we can compare the polymorphic identity function in System F to

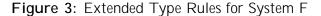
the identity function in $__!$. If we have a language with *int* and *String* as base types based o of the type rules of $__!$, we must write separate identity functions *x*:*int*:*x* and *x*:*String*:*x*, with types *int*! *int* and *String*! *String* respectively, to operate on expressions of the two di erent base types. Although these are perfectly valid in $__!$, this creates redundant code that could be signi cantly condensed with a more powerful system, as the two functions perform equivalent functions.

In System F, we write the polymorphic identity function as

: X: :X

This allows us to abstract over the type of the input, and we supply the desired type as the rst parameter when we apply the function. That is, if we desire the identity function on objects of type *int*, we simply apply

: x: *:x* to *int*, and replace all 's in the body of the with *int*, yielding *x*:*int:x*. Thus the single polymorphic lambda abstraction can capture the identity function on any desired type, by simply providing the desired type as a parameter. We must adapt the type rules to allow for application of abstractions to types by the following:



where 0 :=] in the **(T-App)** rule means that we replace all occurrences of in 0 with , and the assertion `: Type means that is a valid type in context . Thus we can provide a type judgement for the polymorphic identity function as follows:

(Var)	[X :=](X) =
(Lam)	[X :=] $X :$
(T-Lam) —	`(<i>x</i> : <i>:x</i>):!
(1-Lan)	`(: x: :x):8 : !

and conclude that the polymorphic identity function in System F has type $\mathbf{8}$: ! .

As we see in this example, System F allows programmers much more exibility and power to write reusable, polymorphic code. This lies at the basis of polymorphic data structures, map, and fold functions that make code e cient and take advantage of properties of functional languages to their fullest.

1.4 Improvements

In languages implementing the type theories describe up to this point, type checking can catch errors at runtime such as applying a function to an input of the wrong type, or trying to append an element of the wrong type to a typed list. Static type checking provides a huge bene t to programmers by catching many mistakes before a program is ran, preventing runtime crashes. But even in languages based o of the polymorphic System F, there are runtime errors we wish we could prevent through static analysis. While it is arguable that the compile-time costs and restricted freedom on the side of the programmer make type systems more of a hindrance than bene cial, we can extend these type systems further to catch even more errors before runtime, increasing the value of static analysis.

Accompanying this thesis is an OCaml implementation of a dependently typed, higher-order functional programming language, based o of the dependently typed lambda calculus, , developed from Per Martin Lof's

tions are rst-class citizens, meaning they can be passed as arguments, and returned as output of other functions. Although some of these features may appear similar to the formal systems discussed, we will see how Python di ers in handling program semantics and execution.

2.1.1 Code Example

As brie y presented earlier, Python allows the *then* and *else* clauses of *if*-statements to di er in their types. While programmers contend that statically typed languages may reject programs that would never fail to execute, the lack of restrictions in a language like Python could be the root of easily preventable, fatal errors at runtime.

To highlight the behavior of *if*-statements in a dynamically typed program, let's observe the following factorial function:

```
def factorial(n):
    if n < 0:
        return "Invalid Input"
    elif n == 0:
        return 1
    else :
        return n * factorial(n-1)</pre>
```

If factorial is called with a non-negative input, the function performs the expected factorial computation we are familiar with from mathematics. However, Python allows us to handle negative inputs in any way we want, whereas statically typed languages could only produce an exception to be handled or a runtime error. Here, the function returns a value of type *String* when called with a negative number. This does allow programmers to return meaningful information while avoiding a fatal error, but to advocates of type systems, no longer knowing how the program will execute is too dangerous a risk to take.

Additionally, nothing necessitates calling factorial with an integer, so we can just as easily call it with a oating-point number. Again, we do not know how the program will behave on an atypical input, as there is no standard mathematical de nition of the factorial function on non-integers. In a statically typed system, type annotations can require integer inputs, and promise integer outputs, and otherwise catch these errors before execution and fail to compile.

2.1.2 Polymorphism

As was just mentioned, Python would allow us to call factorial on integers, oating-point numbers, or an object of any other type, without complaining until possibly producing a runtime error. For the factorial example, this does not make the most sense, as the factorial function is only de ned in mathematics on integer values. But this does display the exibility and freedom a programmer has working in a dynamically typed environment. Though the factorial function may not take advantage of this freedom, untyped languages make writing polymorphic code nearly e ortless.

As our rst example, Python allows us to write the identity function as follows:

def identity(x):
 return x

which is polymorphic over all types of inputs. As the function's operation does not depend on any type-speci c features of the input, it should naturally be polymorphic, but a language with explicit, static type declarations would require us to write nearly identical i denti ty functions to operate on di erent types of input.

```
def n_copies(n, x):
    return [x]*n

def length(l):
    if l == []:
        return 0
    else :
        return 1 + length(l[1:])

def reverse(l):
    if length(l) == 0:
        return []
    return []
    return [l[-1]] + reverse(l[:-1])
```

Figure 4: Polymorphic Functions on Lists in Python

For a more interesting example, let us look at polymorphic operations on lists in Figure 4. Some features of lists are independent of the literal elements, or types of those elements, contained within a list. Creating a list of 'n' copies of an object, calculating the length of a list, or reversing the order of a list, are all naturally expressed as polymorphic functions.

Although these functions are polymorphic in the sense that they will properly execute on lists of any type of element, these are not type-safe according to any formal polymorphic type system. While we can reverse a list of integers, or a list of strings just as easily with this reverse function, there is nothing stopping an unknowing programmer from calling the reverse function on for example an integer or dictionary, rather than a list. The dynamic typing of Python enables these polymorphic functions to be written easily, but does nothing to ensure that they are used properly, as such a type error wouldn't be detected until runtime, crashing whatever program makes the illegal function call.

2.2 Runtime Errors

We have been discussing the shortcomings of dynamically typed programming languages for the past few sections, highlighting how errors preventable by static analysis become runtime errors that are often fatal to the program's execution. However, it is important to point out that some errors are by their nature runtime errors in most common type systems. While array or list indices, or invalid user input at runtime cannot be handled by languages like Java either, the issue with dynamic languages is that all errors become runtime errors. This puts additional pressure on programmers to write proper code, without providing any assistance to understand what the code actually does.

3 Statically Typed Languages

Now we switch our focus to statically typed languages with speci c examples of Java programs. Programming takes on additional e ort, however minimal, as explicit type annotations are required to satisfy the type checking algorithm, but we will see how Java's type system ensures that we are programming properly to the best of its ability.

3.1 Java

Java's type system at a basic level works in the same way as the simply typed lambda calculus. Programmers supply explicit type annotations to variables during assignment, and if the type of the expression is of anything This straightforward implementation of a List class is a syntactically nicer version of System F, where I tem takes the place of all in the calculus. When we instantiate a ListC of integers by declaring

```
List<Integer> list = new ListC<Integer>();
```

we replace all occurences of Item in the class with the type Integer. Now the add function accepts an Integer as input instead of an Item, so if we try to compile the line

```
list.add("This is a String, not an Integer...");
```

we will get a type error during compilation. Python would allow such actions, as lists are general and do not restrict the types of elements allowed in a list, that is, a list could contain both an integer and a string in Python. Here, by parameterizing ListC with the type Integer, we restrict the allowed types of elements to only integers.

To portray the polymorphism of Generics, we could just as easily instantiate a list strings by declaring

```
List<String> list_2 = new ListC<Integer>();
```

in which case we could add the string from before without producing a type error at compile time.

Java Generics allow programmers to write polymorphic, reusable code that ranges over all types of objects, and adds an additional level of typesafety for such programs that languages like Python cannot capture. This polymorphism is based o of the formal System F, and adheres to its theoretical type rules.

3.3 De ciencies

Even with a more robust type system (or the mere existence of a static type system as compared to dynamically typed languages), languages such as Java cannot capture all errors during compilation. Notably, Java has no way of statically detecting illegal access of list or array indices until runtime.

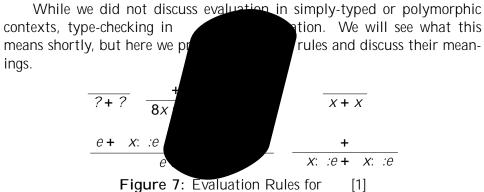
Imagine having the two lists of Integer elements:

List<Integer> list_1 = new ListC<Integer>(); List<Integer> list_2 = new ListC<Integer>();

where the two lists are de ned to be [1, 2, 3, 4, 5] and

4.1.2 Evaluation

ings.



When we evaluate the ? term, it simply evaluates to the ? value.

When evaluating a dependent function space, we evaluate the domain , and the codomain ^o to evaluate the whole term.

Evaluating applications, we rst evaluate the operator term to a lambda abstraction value. We then replace all x in the body of the lambda abstraction with e^0 , and evaluate this substituted body to w

thus typing involves evaluating the input, and type checking the type of the codomain of the dependent function space in a context, extended with the newly evaluated input.

$$\frac{(x) = (Var)}{x:} (Var) \qquad \frac{(x) = (Var)}{(x) + (x) + (x)$$

The Star term type checks as the type ?

4.1.4 Example Type Derivation in

To introduce the usage of these type rules, we look at the type derivation of a simple lambda abstraction x: ?: y:x:y.

(1)
$$[x := ?](x) = ? [x := ?][y := x](y) = x [x := ?][y := x](y) = x [x := ?][y := x]`y : x [x := ?][y := x] : x [x := ?][y := x]`y : x [x := ?][y := x] :$$

This is the polymorphic identity function in \therefore Although it is quite similar to System F, notice that the type parameter x is abstracted with the same lower-case \therefore as ther next parameter. This is because types are treated the same way as other terms, whereas System F has separate rules for type abstraction and term abstraction. Verbally, this judgment states that for any type x passed in as a parameter, this will return a function that takes an input of type x, and returns an output of type x.

As a more complex example of these type rules in action, we look at the type derivation of the following expression:

Here we apply the identity function to the type parameter *int* with the value 4 as the second input. To derive the type of the application, we have:

$$\frac{(4) = int}{1 \cdot (x; ?: y:x:y) int: (8x: int:int)} \qquad \frac{(4) = int}{1 \cdot (x; ?: y:x:y) int} \qquad \frac{int}{int[x:= 4] + int}}{(int[x:= 4] + int)}$$
$$\frac{(int) = ?}{1 \cdot (x; ?: y:x:y) int} \qquad \frac{8y: int:int}{8y: x:x[x:= int] + 8x: int:int]}$$

where we substitute the derivation for the polymorphic identity function in place of 'Type Derivation (1)'. Thus the resulting type of the expression is *int*.

4.2 Dependent Lists

Without more complex datatypes, it can be di cult to see the bene ts, and even just the di erences, of from System F. Polymorphism can be achieved to the same e ect as with the polymorphic lambda calculus, but the intention is to gain additional capabilities through the more complex type system. To take full advantage of \cdot , we introduce dependent list types. We want them to be polymorphic, so that we can declare a list of integers, a list of strings, or even a list of types, and to be able to statically ensure that we do not violate the prescribed type of a list by trying to insert an element of an improper type. Additionally, we include the length of a list in its type, thus we the type Iist(x), where the has kind ? and x is an integer. In concrete instances, this allows us to construct objects of such types as *int list*(3), or ? *list*(5) (read int list of length 3 and star list of length 5, that is a list of types of length 5).

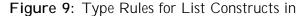
To allow for such constructs in the abstract syntax, we allow a term to be of the forms:

stop[]Nil of typemore[e;] $e^0 e^{00}$ Cons of length e, type , element e^0 , and rest e^{00} list(e)List of type

$$\frac{1}{1} : ? + (\text{Nil})$$

$$\frac{e + v + +}{1} : ? e^{0} : e^{0} : e^{0} : Iist(v + 1)$$

$$\frac{1}{1} : ? e^{0} e^{0} : Iist(v)$$



To type check a Nil list, we rst check that has kind ?, and then evaluate to to determine the type of the elements of the list.

Type checking a Cons cell is the most computationally expensive portion of type checking in our language. As shown in the type rule above, type checking involves evaluation of terms. We rst ensure that the provided length term is of type *int*, and evaluate it to vto We can apply the same type rule to derive the type of the tail in expression (1), and then apply the Nil type rule to derive the type of the end of the list. This displays that even for a simple, explicitly declared list of length 2, type checking is expensive, so why do we go through all of this e ort? abstraction obfuscates the underlying semantics of more than I wanted to allow.

5.1.2 Bound and Free Variables

The tutorial implementation utilizes de Bruijn indices to maintain bound variables and their scopes throughout the intermediate representation of the language [1]. Again, though this may be the standard implementation practice, I chose to instead implement direct substitution of variables bound to symbols. To avoid name capture, I maintained a context containing information of types and values for both type checking and evaluation.

5.1.3 Term Equality

Because of the previous choices made in the tutorial paper, checking equality of terms became non-trivial. While it would be easy to assert that the *int* type is equal to the *int* type, but not equal to the *bool* type, the higher-order abstract syntax makes certain cases more di cult to compare. Because functions are used to de ne language constructs for dependent function spaces and lambda abstractions, we cannot simply ask if two OCaml functions are equal to determine the equality of the term itself. We would need to assert that the two OCaml functions produced the same output on every given input, a task that sounds too complicated to even attempt to address.

A technique called 'quotation' was used to handle this issue, e ectively reverting higher-order abstract syntactic representations of values to rstorder terms that can be syntactically checked for equality [1]. Once again, this did not uphold my expectations of clarity and simplicity in my own implementation, and fortunately by avoiding a higher-order abstract syntax altogether, I was able to implement a straightforward syntactic comparison to determine equality.

5.2 Demo

To test my implementation of the language and con rm it properly adheres to the semantics of , I implemented a read-eval-print-loop interpreter to demo some code written in my language. It is important to realize that this interpreter con ates type checking and evaluation of terms into a single process, and so appears to behave as a dynamically typed interactive language. Although these errors seem to occur only during program execution, type checking and evaluation are actually implemented as separate processes, that in a compiler would be separated into pre-compile type checking that produces a compiled executable of the program if type checking is satis ed, and evaluation of this already statically analyzed executable program.

5.2.1 Identity example

To introduce the syntax of my implementation, we begin with a presentation of the polymorphic identity function we have previously shown the typing rules for in

```
let id: pi x: .pi y: x. x =
    fn x: .fn y: x. y;;
id int 8;;
    (*Evaluates to 8*)
id (pi x: .pi y: x. x) id;;
    (*Evaluates to 'id' function*)
id int id;;
    (*Fails to type check*)
```

Function declarations mimic the syntax of a lambda abstraction, and a let statement just allows us to bind the function tntl7n;

When we componentwise multiply two integer lists of length 1, the application passes the type checking process, so compilation would continue and we can expect the program to execute properly and return the list [25]. If we try to componentwise multiply lists on elements that are of non-integer type, then the type system catches a type error during compilation, just as we would expect in a statically typed language such as Java. Finally, we see the power of as a type system. When we try to componentwise multiply two integer lists of di erent lengths, type checking fails, as we require both lists input to be of length 1.

6 Conclusion

These examples show how e ectively handles the same typed situations as less expressive type theories. Simply-typed and polymorphic terms remain well-typed in , and we have introduced more information to the type system to capture more understanding during static analysis. Dependent lists are a powerful extension of the dependently typed lambda calculus; they maintain the exibility of polymorphic lists and express more about the certain errors during static analysis, but catch all that would be caught in simple type systems, and additional errors that are beyond their scope.

7 Future Work

Hopefully the usefulness of dependent types is made clear from the previous discussions, but there is more work to be done in creating highly expressive type systems to ensure additional safety of program execution. It seems that the more expressive the type system, the more errors we are capable of catching during static analysis, so naturally we want to extend

further to reap its full bene ts.

Though my current implementation introduces some extensions of to incorporate assignments, conditionals, arithmetic, boolean logic, and dependent lists, much is lacking compared to what most immediately think of as a general programming language. Extending the core type system further to allow dependent abstract data types, other dependent data structures, and a core API strengthened by the theoretical foundation of would be the next natural step in further developing this implementation.

Despite the expressive power of such a complex, but useful type theory, requiring types to contain such additional information inevitably clutters the syntax of a language. Not only do we have explicit type annotations, but these type annotations depend on evaluation of terms. Of course, it would be helpful to clean up the syntax of my implementation to improve ease of use, but this would also further dispel the notion that dependently typed languages are not suited for general programming. The highly expressive type systems based o of an encoding of predicate logic in language make for extremely powerful logic-based proof systems, but it is often thought that the complexity of dependent types is too high for common purposes. Hopefully a straightforward implementation and more succinct syntax will help discourage this belief.

Although has de ciencies, the most notable of which is probably the computational cost of type checking a dependent language, it is important to recognize the usefulness we can gain from such additional security. While static typing will never even be universally accepted due to the restrictions it places on the programmer, we should still acknowledge the importance and practicality of more rigid formal systems thanks to their increased assurance of proper execution.

References

- [1] Andres Leh , Conor McBride , Wouter Swierstra, A Tutorial Implementation of a Dependently Typed Lambda CalculusFundamenta Informaticae, v.102 n.2, p.177-207, April 2010
- [2] Norell, Ulf. **Dependently typed programming in Agda** Advanced Functional Programming. Springer Berlin Heidelberg, 2009. 230-266.
- [3] Benjamin C. Pierce. Types and Programming LanguagesMIT Press, 2002.

Appendix

```
(
1
      file: ast.ml
      author: Sam Baxter
      This file lays out the Jap tract syntax of the language.
A substitution function is implemented to handle
      substitution of types and values in type checking and
      the evaluation process.
      A toString function is provided for the interactive display.
9
     )
11
   type variable =
    j String of string
13
     j Symbol of string
                              int
     j Dummy
15
17 type term =
     j Var of variable
       Star
19
     j
     j Pi of abstraction
    j Lambda of abstraction
21
     j App of term
                        term
    j Int of int
23
     j Bool of int
25
     j Ann of term
                        term
     j If of term
                       term
                               term
     j And of term
27
                       term
     j Or of term
                       term
                       term list
     j Op of term
29
     j Let of abstraction
     j IntType
31
     j BoolTyn f Q 9.401482.696 Td [(j)]TJ/F66 8.9664 Tf 10.151 0 Td [(5 0 10.959 I S Q 0 g 0 G q 18(t)]TJ 0 g 0 G 1 g 1 G
```

```
and toStringList = function

j [] > ""

j [only] > toString only

j x::xs > (toString x) ^ ", " ^ (toStringList xs)

and toStringVar = function

j String s > s

j Symbol (s, i) > s

and toStringAbs (x, t, e) = "(" ^ (toStringVar x) ^ ", " ^ (toString Var x) ^ ", " ^ (toString t) ^ ", " ^ (toString e) ^ ")"
```

interpreter.ml The apply functions can be used to actually 10 put a type checker for (or implementation of) a primitive to use. 12 To extend the basis with new primitives, the list primNames must be extended with an appropriate identifier. 14) 16 open Environment;; 18 (This is the master list of names of primitive operators. 20 NB: THESE NAMES ARE LAYED OUT IN A FIXED ORDER! 22 "; " "; "/"; "%"; " 24 let primOpNames = ["+"; " '; "<"; "<="; "; " <> "; " > "; " 333.G ET q 7359 re f Q 0 g 0 G 1 9 1 G q 1 0 0 1 722.61 549.34 c319.20F60 J 0.398 w 0 9

```
(fun (Ast.Int(v1),
100
                                        ( / )
           Ast.Int(v2)) >
       Ast.Int (v1 / v2));
102
     (fun (Ast.Int(v1),
104
           Ast.Int(v2)) >
                                         (%)
       Ast.Int (v1 mod v2));
106
     (fun (Ast.Int(v1),
108
           Ast.Int(v2))
                                               )
                        >
                                          (
       let v1' = float _of_int v1 in
110
              let v2' = float _of_int v2 in
             Ast.Int(int _of_float(v1' v2')));
     (fun (Ast.Int(v1),
114
           Ast.Int(v2)) >
                                         ( < )
       Ast.Bool(if v1 < v2 then 1 else 0));
116
     (fun (Ast.Int(v1),
118
           Ast.Int(v2)) >
                                         ( <= )
       Ast.Bool(if v1 <= v2 then 1 else 0));
120
     (function
              j(Ast.Int(v1),
         Ast.Int(v2)) >
                                       ( = )
124
           Ast.Bool(if v1 = v2 then 1 else 0)
             j(a,b) >
126
                 Ast.Op(Ast.Var(Ast.String("=")), [a;b]));
128
     (function
              j (Ast.Int(v1),
130
          Ast.Int(v2)) >
                                        ( \diamond )
           Ast.Bool(if v1 \Leftrightarrow v2 then 1 else 0)
              j (a,b) >
                 Ast.Op(Ast.Var(Ast.String " <> "), [a;b]));
134
     (function
136
              j (Ast.Int(v1),
          Ast.Int(v2) >
                                        ( >= )
138
           Ast.Bool(if v1 >= v2 then 1 else 0)
             j (a, b) >
140
                 Ast.Op(Ast.Var(Ast.String(" >=")), [a;b]));
142
     (function
144
              j (Ast.Int(v1),
          Ast.Int(v2)) >
                                        ( > )
           Ast.Bool(if v1 > v2 then 1 else 0)
146
             j (a,b) >
```

```
formal rules of the dependent type system. The equal function
8
     compares the equality of terms/types.
    )
10
12 open Ast
  open Environment
14
  let rec normalize env = function
    j Var x >
16
        (match
             (try lookup _value x !env
18
             with Not_found > raise (Failure "unknow identifier nn
      "))
         with
20
           j None > (Var x, env)
           j Some e > (fst(normalize env e), env))
22
    j Star >
24
        (Star, env)
    j Pia >
        (Pi (normalize_abs env a), env)
26
    j Lambda a >
        (Lambda (normalize_abs env a), env)
28
    j App(e1, e2) >
        let e2' = fst (normalize env e2) in
30
        (match fst (normalize env e1) with
32
          j Lambda (x, _, e1') >
               (fst (normalize env (subst [(x, e2')] e1')), env)
          j e1 >
34
               (App(e1, e2)), env)
36
    j
```

```
(match rator', rands with
56
           j BinaryOp f, [a;b] >
               (f (fst (normalize env a), fst (normalize env b)),
58
      env)
           j UnaryOp f, [a] >
               (f (fst (normalize env a))), env)
60
    j Prod x >
         (Prod (List.map fst (List.map (normalize env) x)), env)
62
    j Let (x, t, e) >
        let t' = fst (normalize env t) in
64
         let e' = fst (normalize env e) in
         extend x t' ~value:e' env;
66
         (Let (x, t', e'), env)
    j IntType >
68
         (IntType, env)
70
    j BoolType >
         (BoolType, env)
    j BinaryOp f as x > (x, env)
72
    j UnaryOp f as x > (x, env)
    j List(typ, len)
                      >
74
         (List(fst (normalize env typ), fst (normalize env len)),
      env)
    j Nil e > (Nil (fst (normalize env e)), env)
76
    j Cons(len, typ, el, rest) >
         (Cons(fst (normalize env len), fst (normalize env typ),
78
      fst (normalize env el), fst (normalize env rest)), env)
    j IsNil e >
         (match fst (normalize env e) with
80
           j Nil a as t > (Bool(1), env)
           j Cons(_, _, _, _, _) > (Bool(0), env)
82
          j _ > raise (Failure "Input cannot normalize nn"))
    j Head e >
84
         (match fst (normalize env e) with
           j Cons(_, _, _, e, _) > (e, env)
86
           j _ > raise (Failure "Cannot normalize head of anything
       other than non empty list nn"))
    j Tail e >
88
         (match fst (normalize env e) with
           j Cons(_, _, _, _, e) > (e, env)
90
           j Nil e > (Nil e, env)
           j _ > raise (Failure "Cannot normalize tail of anything
92
       other than a list nn"))
    j _ > raise (Failure "Input cannot normalize nn")
94
  and normalize_abs env (x, t, e) =
96
    let t' = fst (normalize env t) in
    (x, t', e)
98
  let rec all_true I = (match I with
```

```
100
     j [] > true
     j [x] > x
     j x::xs > x \& all _true xs)
102
   let rec apply_list fs ls =
104
     (match fs, Is with
       j [], [] > []
106
       j [f], [x] > [f x]
       j x::xs, y::ys > (x y)::(apply _list xs ys))
108
   let equal env e1 e2 =
     let rec equal' e1 e2 = (match e1, e2 with
       j Var x1, Var x2 > x1 = x2
       j App(d1, d2), App(f1, f2) > equal' d1 f1 & equal' d2 f2
       j Star, Star > true
114
       j Pi a1, Pi a2 > equal_abs a1 a2
       j Lambda a1, Lambda a2 > equal_abs a1 a2
116
       j Int i, Int j > i = j
       j Bool b, Bool b' > b = b'
118
       j Ann(d1, d2), Ann(f1, f2)
                                    >
           equal' d1 f1 && equal' d2 f2
120
       j Op(r, rands), Op(r', rands')
                                        >
           equal' r r' && all _true (apply _list (List.map equal'
122
       rands) rands')
       j Let a1, Let a2 >
           equal_abs a1 a2
124
       j IntType, IntType > true
       j BoolType, BoolType > true
126
       j Prod a, Prod b >
           (match a, b with
128
             j [], [] > true
             j [x], [y] > equal' x y
130
             j x::xs, y::ys > equal' (Prod xs) (Prod ys))
       j List(a, b), List(x, y)
                                >
           equal' a x && equal' b y
       j Nila, Nilb >
134
           equal' a b
       j Cons(a1, b1, c1, d1), Cons(a2, b2, c2, d2) >
136
           equal' a1 a2 && equal' b1 b2 && equal' c1 c2 && equal'
      d1 d2
       j IsNil a, IsNil b >
138
           equal' a b
       j Head a, Head b >
140
           equal' a b
       j Tail a, Tail b >
142
           equal' a b
       j _
144
```

```
equal' t t' & (equal' (subst [(x, z)] e1) (subst [(x', z)]
       e2))
148
     in
     equal' (fst (normalize env e1)) (fst (normalize env e2))
150
   let rec infer env = function
     j Var x >
152
         (try lookup _typ x !env
          with Not_found > raise (Failure "unknown identifier nn"))
154
     j Star > Star
     j Pi (x, t, e) >
156
         let t' = infer env t in
         let temp = !env in
158
         extend x t env;
         let e' = infer env e in
160
         env := temp;
         (match t', e' with
162
             Star, Star > Star
           j _, _ > raise (Failure "invalid type in dependent
164
      function spacenn"))
     j Lambda (x, t, e) >
         let t' = infer env t in
166
         let temp = !env in
         extend x t env;
168
         let e' =
           (try infer env e
170
            with Failure s >
              env := temp;
172
               raise (Failure ("Input doeise ((1)]410.959 refQ0g0G1g1Gq1001487.641341.121 cm
```

.

```
(match (infer env e2), (infer env e3) with
             j List(t, a), List(t', b)
194
                                          >
                  check_equal env t t';
196
                  List(t', b)
             j List(_, Int i), List(_, Int j) > raise (Failure "If
        statement on lists does not type checknn")
             j _, _ > raise (Failure ("If statement does not type
198
       checknn" ^ (toString (infer env e2)) ^ " <> " ^ (toString (
       infer env e3))))))
     j And(e1, e2) >
         let e1' = infer env e1 in
200
         let e2' = infer env e2 in
         check_equal env e1' e2';
202
         check_equal env e1' BoolType;
         BoolType
204
     j Or(e1, e2) >
         let [e1';e2'] = List.map (infer env) [e1;e2] in
206
         check_equal env e1' e2';
         check_equal env e1' BoolType;
208
         BoolType
     j Op(rator, rands) >
         let (x, Prod(s), t) = infer _pi env rator in
         let e = List.map (infer env) rands in
212
         apply_list (List.map (check_equal env) s) e;
         subst [(x, Prod(rands))] t
214
      Prod x > Prod (List.map (infer env) x)
     i
     j Let(x, typ, e)
216
                       >
         let temp = !env in
218
         extend x typ env;
         let t = infer env e in
         (try check_equal env t typ
220
          with Failure s >
            env := temp;
222
            raise (Failure ("Let binding does not type checknn" ^ (
       s))));
         env := temp;
224
         t
     j IntType >
226
         Star
     j BoolType >
228
         Star
230
     j List(typ, len) >
         (match infer env typ, infer env len with
           j Star, IntType > Star
232
           j _ > raise (Failure "Input does not type check as list
      nn"))
     j Nil e >
234
         let t = fst (normalize env e) in
         check_equal env (infer env t) Star;
236
```

```
List(t, Int 0)
     j Cons(len, typ, el, rest) >
238
         let len' = fst (normalize env len) in
         let typ' = fst (normalize env typ) in
240
         check_equal env (infer env typ') Star;
         check_equal env (infer env len') IntType;
242
         let el' = infer env el in
         check_equal env typ' el';
244
         (match len', infer env rest with
           j Int i, List(t, Int j) >
246
                check_equal env t typ';
                (try assert (i = j+1))
248
                 with Assert_failure s > raise (Failure "List
       lengths do not type checknn"));
               List(typ', len')
           j_, List(t, _) >
               List(typ', len')
252
           j _ > raise (Failure "Cons does not type checknn"))
     j IsNil e >
254
         (match infer env e with
           j List(_, Int i) > BoolType
256
           j _ > raise (Failure "Input does not type checknn"))
     j Head e >
258
         (match infer env e with
           j List(t, _) >
260
               t
           j _ > raise (Failure "Head does not type checknn"))
262
     j Tail e >
         (match infer env e with
264
           j List(t, Int i) as t'
                                   >
                if i = 0 then t'
266
                else List(t, Int (i 1))
           j List(t, a)
                         >
268
                List(t, Op(Var(String(" ")), [a; Int 1]))
           j _ > raise (Failure "Tail does not type checknn"))
270
     j _ >
         raise (Failure "General input does not type checknn")
274
276
   and infer_pi env e =
     let t = infer env e in
278
     (match fst (normalize env t) with
       j Pia > a
280
         raise (Failure "dependent function space expectednn")
       i
       )
282
   and check_equal env x y =
```

if not (equal env x y) then raise (Failure ("Expressions are not equivalent nn" ^ (Ast.toString x) ^ " <> " ^ (Ast.toString y)))

Listing 4: ./../../Final/staticsemantics.ml

```
file: lexer.mll )
  (
  (
     Lexical analyzer returns one of the tokens:
2
      the token NUM of integer,
      operators (PLUS, MINUS, MULTIPLY, DIVIDE, CARET),
4
      or EOF. It skips all blanks and tabs, unknown characters.
                                                                       )
6 f
    open Parser ( Assumes the parser file is "parser.mly". )
8 g
  let digit = ['0'
                   '9']
10 let word = ['a' 'z''A'
                           'Z']
  rule token = parse
    j [' ' 'nt' 'nn']f token lexbuf g
12
               f COMMA g
    j
    j digit+
14
    j "." digit+
    j digit+"." digit
                          as num
16
       f NUM (int _of_string num) g
      '+'
              f PLUS g
18
      т т
               f MINUS g
    1
      . .
               f MULTIPLY g
20
    '/'
               f DIVIDE g
    İ
      '%'
               f MOD g
22
    1
       ':'
               f COLON g
       ':'
               f SEMI g
24
      " > "
               f ARROW g
      " f n "
               f FUN g
26
    i
               f PI g
       "pi"
    1
               f STAR g
       "~"
28
    i
       '.'
               f DOT g
    J
    j "int
30
```

30 İ

<pre>j "true" f TRUE g j "false" f FALSE g j "let" f LET g j "in" f IN g j "if" f IF g j "else" f ELSE g j "then" f THEN g i "and" f AND g j "or" f OR g j word+ as string f ID string g</pre>	46	j ">=" f GE g j ">" f GT g
<pre>j "let" f LET g j "in" f IN g j "if" f IF g j "else" f ELSE g j "then" f THEN g j "and" f AND g j "or" f OR g j "not" f NOT g j word+ as string f ID string g</pre>	48	
j "if" f IF g j "else" f ELSE g j "then" f THEN g i "and" f AND g j "or" f OR g f "not" f NOT g j word+ as string f ID string g		j"let" fLET g
52 j "else" f ELSE g j "then" f THEN g 54 j "and" f AND g j "or" f OR g 56 j "not" f NOT g j word+ as string f ID string g	50	
 j "and" f AND g j "or" f OR g j "not" f NOT g j word+ as string f ID string g 	52	
j "or" f OR g j "not" f NOT g j word+ as string f ID string g		· · ·
56 j "not" f NOT g j word+ as string f ID string g	54	
	56	j "not" f NOT g
	58	j word+ as string f ID string g j '(' f LPA'

j exp LT exp f let id = told(" <") in Ast.Op(id,[\$1; \$3</pre>]) g f let id = told(" <=") in Ast.Op(id,[\$1; \$3 69 j exp LE exp]) g f let id = told("=") in Ast.Op(id,[\$1; \$3 j exp CMPEQ exp]) g f let id = told(" <> ") in Ast.Op(id,[\$1; \$3 71 j exp NE exp]) g j exp NEALT exp f let id = told(" <> ") in Ast.Op(id,[\$1; \$3]) g f let id = told(" >") in Ast.Op(id,[\$1; \$3 73 j exp GT exp]) g j exp GE exp f let id = told(" >=") in Ast.Op(id,[\$1; \$3]) g f let id = told("not") in Ast.Op(id,[\$2]) 75 j NOT exp g f let id = told(" ") in Ast.Op(id,[Ast.Int j MINUS exp (0); \$2]) g j LPAREN exp RPAREN f \$2 g j IF exp THEN exp ELSE exp f Ast. If (\$2,\$4,\$6) g 79 j exp AND exp f Ast.And(\$1, \$3) g j exp OR exp f Ast.Or(\$1, \$3) g 81 j LET ID COLON tyterm EQ exp f Ast.Let(Ast.String(\$2), \$4 , \$6) g 1 83 list: NIL LBRACKET tyterm RBRACKET f Ast.Nil(\$3) g 85 j CONSLBRACKET term COMMA tyterm RBRACKET exp term f Ast.Cons(\$3, \$5, \$7, \$8) g 87 tyterm: INTTYPE f Ast.IntType g 89 f Ast.BoolType g j BOOLTYPE j PI ID COLON tyterm DOT tyterm f Ast.Pi(Ast.String(\$2), \$4, \$6) g

